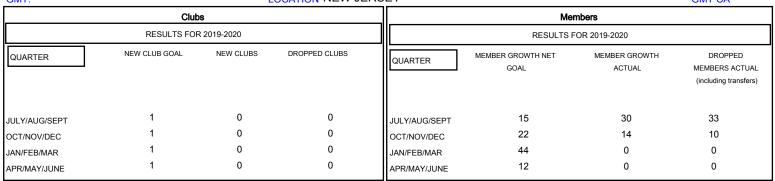
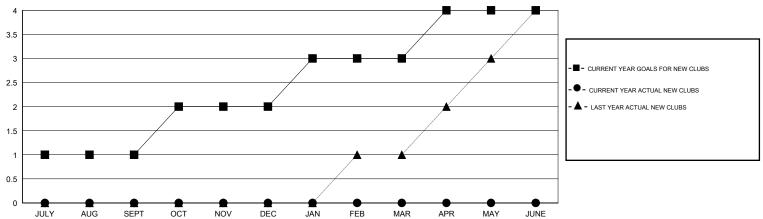
MONTHLY MEMBERSHIP PROGRESS REPORT

District 16 J

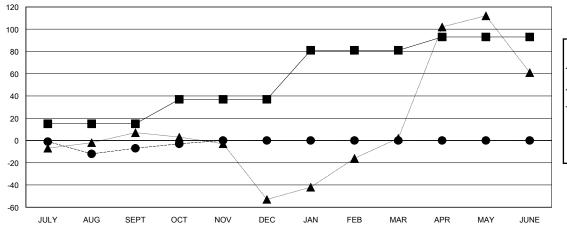
LOCATION NEW JERSEY GMT: **GMT CA**







GOALS AND ACTUAL MEMBERS CUMULATIVE



- MEMBER GROWTH NET GOAL MEMBER GROWTH ACTUAL

Results as of: 10/31/2019

- LAST YEAR MEMBERSHIP ACTUAL

DROPPED CLUBS: 0	
DROPPED MEMBERS	
DECEASED	2
CLUB CANCELLED	0
OTHER	41
TOTAL	43

19 CLUBS OF 59 ADDED 1 OR MORE NEW MEMBERS	GENDER DISTRIBUTION	
	MALE	956 (62.57%)
	FEMALE	572 (37.43%)

CLICK HERE FOR CUMULATIVE MEMBERSHIP DATA

343 TOTAL FAMILY UNIT MEMBERS 178 FAMILY MEMBERS PAYING HALF DUES

TOTAL